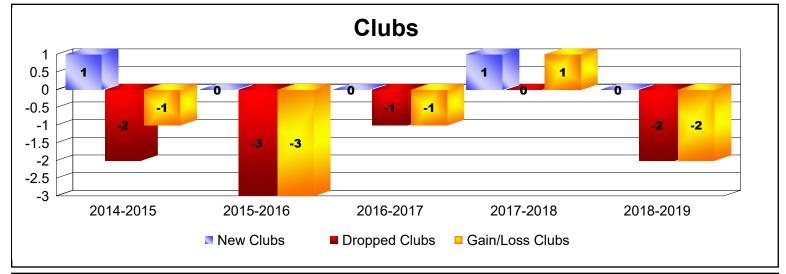
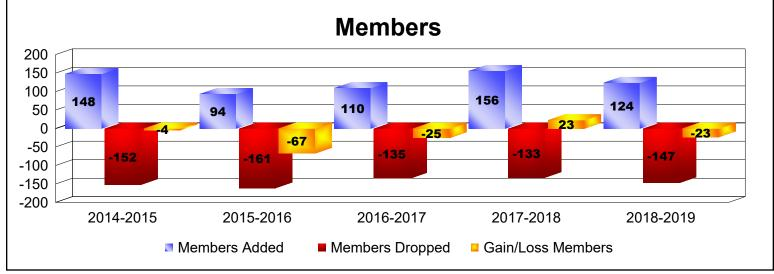
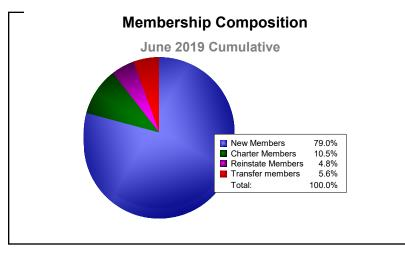
District 9 EC

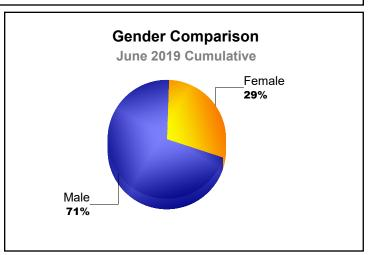
As of June 2019 Cumulative

Year	New Clubs	Dropped Clubs	Gain/ Loss Clubs	New Members	Charter Members	Reinstate Members	Transfer Members	Total Member Added	Total Members Dropped	Gain/ Loss Members
2014-2015	1	-2	-1	106	30	2	10	148	-152	-4
2015-2016	0	-3	-3	84	1	5	4	94	-161	-67
2016-2017	0	-1	-1	98	2	3	7	110	-135	-25
2017-2018	1	0	1	114	31	6	5	156	-133	23
2018-2019	0	-2	-2	98	13	6	7	124	-147	-23
Average	0	-2	-1	100	15	4	7	126	-146	-19









MBR0065 Page 1 of 1 10/23/2019 1:29:21PM